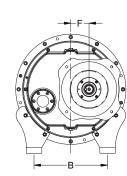


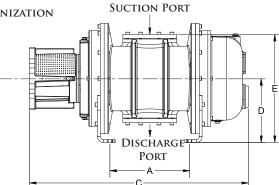
EVEREST VACUUM

SECTORS SERVED

- EVAPORATIVE CONCENTRATION
- VACUUM DISTILLATION
- POLYMERIZATION
- CRYSTALLIZATION
- VACUUM IMPREGNATION
- VACUUM DRYING STERILIZATION
- VACUUM COOLING
- VACUUM METALLIZING
- VACUUM NITRIDING



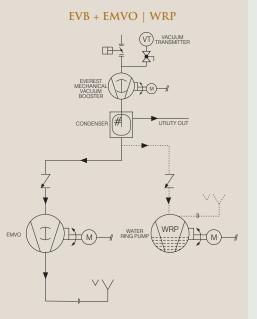


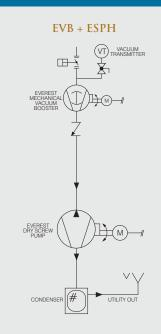


DIMENSION DIAGRAM

Model	A	В	С	D	E	F	G	Suction	Discharge
EVB 05	302	225	614	208	344	50	342	65	50
EVB 15	358	295	660	230	408	64	400	65	50
EVB 30	334	332	914	268	450	76	460	100	80
EVB 50	384	420	980	308	572	90	554	125	100
EVB 60	536	420	1158	308	536	90	554	150	125
EVB 70	650	420	1140	308	545	90	554	200	150
EVB 200	710	700	1380	450	785	150	940	300	250
EVB 300	960	700	1630	450	840	150	940	350	300

P&I DIAGRAM





EVEREST ADVANTAGE

EVEREST HAS THE SKILL, EXPERTISE, KNOWLEDGE AND CAPABILITY THAT IT HAS ACQUIRED OVER THE YEARS TO CUSTOM DESIGN VACUUM SYSTEMS FOR SPECIFIC CUSTOMER REQUIREMENTS AND DELIVER GUARANTEED RESULTS

RELIABLE LOW MAINTENANCE DURABLE INDIGENOUS COST EFFICIENT

EVEREST PRODUCT RANGE

VACUUM

MECHANICAL VACUUM BOOSTERS

DRY SCREW VACUUM PUMPS SUPERVAC ROTARY VANE VACUUM PUMP SUPERVANE VACUUM SYSTEMS (WET) **ENGINEERED VACUUM SYSTEMS** MECHANICAL VAPOUR RECOMPRESSOR (MVR|MVC) LOW TEMPERATURE THERMAL EVAPORATOR (LTTE)

PRESSURE

TWIN LOBE ROOTS BLOWERS TRI LOBE ROOTS BLOWERS CENTRIFUGAL BLOWERS TURBO BLOWERS BLOWER PACKAGES

INDUSTRIES SERVED

CHEMICAL & PHARMACEUTICAL

VACUUM FURNACE INDUSTRY

Heat Treatment Optical Coating Degreasers in Furnace

ELECTRICAL INDUSTRY

Transformer Vacuum Impregnation

Transformer Oil Purifier

Vapour Phase Drying

INDUSTRIAL PROCESSING

Impregnating Windings Drying Textiles Mills Sterilizing re-circulation through Ethylene Dioxide Incandescent CFL and Tube Light Manufacturing TV Tubes Manufacture

FOOD PROCESSING INDUSTRY

Deodorization of Vegetable Oil (FFA Distillation)

Our technology is so flexible, we can custom manufacture Special Blowers, Vacuum Pumps & Systems by alloying and cross linking diverse designs to suit individual requirements and import substitutes.





EVEREST VACUUM

Innovative Engineering Solutions


Corporate Office: DSM 255-227, DLF Tower, 15 Shivaji Marg, New Delhi 110015, India T: +91 11 47322553, 41882062 | E: sales@everestvacuum.com | www.everestvacuum.com **24x7 Support**: +91 9818742743







We don't just offer **Blowers**, **Boosters and Systems** we offer **SOLUTIONS!!**



Innovative Engineering Solutions

MECHANICAL VACUUM BOOSTERS



EverestVacum a brand of Everest Blower Systems Private Limited brings to its customers, high-efficiency mechanical vacuum booster machines.

Everest Mechanical Vacuum Boosters EVB are used in growing number of applications where fast pump down times are required and environment or energy usage concerns rule out any alternative pump selection.



Mechanical Vacuum Booster enhances the Performance, Ultimate Vacuum and Pumping Speed of Oil-Sealed, Water Ring, Dry Screw and any other vacuum pumps by increasing the throughput pumping and improving the staging ratios.

As these pumps are completely dry, the process vapour can pass through the pump without any contamination and be collected at the discharge of the system by a vent condenser. This offers the customer a very efficient vapour recovery management system and an environmentfriendly vacuum ecosystem.

ENGINEERING | EVALUATION | DESIGNING MANUFACTURING | TESTING | EXECUTION | POST SALES AND SERVICE

ENVIRONMENT FRIENDLY DRY SCREW VACUUM PUMPING SYSTEMS FOR CHEMICAL, PHARMACEUTICAL AND OTHER PROCESS INDUSTRIES



EverestVacum

Mechanical Vacuum Boosters

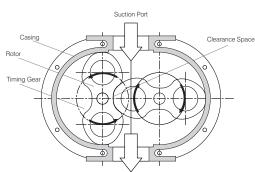
SALIENT FEATURES

- 100% Oil-Free, Dry PumpingHigh Volumetric
- High Volumetric efficiency resulting in high pumping speed at low pressure. Capacity boosting of 8 to 10 time
- Very low power consumption ratio (m3/kW) as opposed to other vacuum pumps
- Considerable reductior in pump downtime by the use of such machines
- Restricts oil backstreaming from the rotary vane vacuum pumps
- Dry Pumping most appreciated for Gas/Vapour Load
- Proven reliable design with more than 10,000 installations
- Dynamically balanced rotors resulting in very low vibration levels

OPERATING PRINCIPLE

Everest Vacuum Boosters are positive displacement pumps with two figure-eight shaped impellers that rotate in the opposite direction inside the casing. As each lobe of an impeller passes the booster inlet, it traps a defined quantity of air equal to one-fourth of the displacement of the booster.

This entrapment occurs four times per revolution. The entrained air is forced around the casing to the booster outlet. Timing gears accurately position the impeller relative to each other to maintain the vital pre-defined clearance resulting in high volumetric efficiency of the pump.



KEY FEATURES Exhaust Port

Boost the vacuum throughput when installed upstream to the backup pump, thereby reducing overall process time.

Boost the vacuum level of the backup pump thereby reducing the process temperature.

FIRST OF ITS KIND

Canned Motor Mechanical Vacuum Booster | Installed at BARC, India



MECHANICAL VACUUM BOOSTER

SPECIFICATIONS - STD EVB

Model	Nom Displac (50 I m³/hr				Connected Power (KW) 50 Hz	Rotation (RPM)	Recommended Line Size (NB) Suction Discharge		Approx Weight (Bare Shaft) Kgs.	
EVB 05	400	235	50	5000	2.2	1500	65	50	116	
EVB 15	800	470	50	5000	3.7	1500	80	50	170	
EVB 30	1670	985	50	5000	5.5	1500	125	80	316	
EVB 50	2930	1725	80	8000	7.5	1500	125	100	425	
EVB 60	3900	2295	65	6500	11	1500	200	125	500	
EVB 70	5250	3090	50	5000	11	1500	200	150	585	
EVB 200	10400	6121	120	12000	18	1500	300	250	1380	
EVB 300	15100	8888	100	10000	30	1500	350	300	1625	

EVB05 EVB15 EVB30 | EVB50 EVB60 EVB70 EVB200 EVB300

	ROTOR	C.I FG 260 (SG450/10)	DUCTILE IRON SG 450/10						
МОС	SHAFT	ALLOY STEEL H&G (SG 450/10)	DUCTILE IRON SG 450/10						
	GEAR	16MnCr5/20MnCr5 (H&G)							
	BODY C.I FG 260								
SEAL									

TYPE STD Nitrile (STD) | VITON (OPT) | PTFE (OPT) | PISTON RING/LABYRINTH (OPT) SPECIFICATIONS - EVB (HIGH SPEED)

	Model		Nominal Displacement (50 Hz) m³/hr CFM		Recommended Differential Pressure mBar Pa		Connected Power (KW) 50 Hz	Rotation (RPM)	Line (N		Approx Weight (Bare Shaft) Kgs.
	EVB SL	HS 800	800	470	30	3000	2.2	2950	65	50	120
	EVB SL	HS 1500	1600	945	40	4000	3.7	2950	80	50	175
	EVB SL	HS 3200	3200	1890	40	4000	5.5	2950	125	80	330
	EVB SL	HS 5600	5600	3300	50	5000	7.5	2950	125	100	425
	EVB SL	HS 7500	7500	4420	40	4000	11	2950	200	125	500
	EVB SL	Hs 10000	10000	5890	30	3000	11	2950	200	250	586
	EVB SL	Hs 20000	20000	11760	120	12000	18	2950	300	250	1380
	EVB SL	Hs 30000	30000	17640	100	10000	30	2950	350	300	1625
		EVB SL HS 800			EVB SL 320		/B SL HS 5600	EVB SL F 7500		SL HS 000	EVB SL HS 20000/30000
	ROTOR	C.I FG 260 (SG450/10)	DUCTILE IRON SG 450/10 ALLO							LLOY STEEL SUITED	
мос	SHAFT	ALLOY STEEL	DUCTILE IRON SG 450/10								HIGH SPEED DESIGN
	GEAR	16MnCr5/20MnCr5 (H&G)									
	BODY		C.I FG 260								
SEAL TYPE		STD PISTON RING/LABYRINTH (STD) PTFE (OPT)									

Why Use a Mechanical Vacuum Booster

A BELL-SHAPED CURVE & HOW IT HELPS IMPROVE EFFICIENCY

In many vacuum systems, especially those where the chamber is large & has a large internal surface area, the chamber load adds to the extra surface area. The pump-down can be slowed substantially when the chamber pressure drops to a range where the vapor molecules on the surface desorb and must be pumped away.

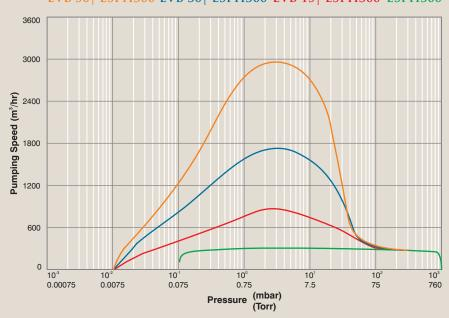
Pressure and temperature determine when this vapour desorbs, but at ambient temperature around 30°C the vapour desorbs from about 50 Torr down to about 0.1 Torr. The vapour pressure of water at ambient temperature is about 30 Torr, so that is where maximum desorption may occur.

Typical vacuum pumps have a fairly constant pump down speed from atmospheric pressure down to a pressure of about 10 Torr. At lower pressures the effective pumping speed reduces until the ultimate vacuum of the vacuum pump is reached. At the ultimate vacuum, i.e. the lowest pressure a specific pump can reach, the effective pumping speed is typically zero.

If the vacuum system only uses a mechanical vane or piston pump, when the vapour starts to desorb the rate of pressure drop will be slow as the mechanical pump works at pumping away the large volume of vapour. In some cases, the chamber pressure may rise if the amount of vapour exceeds the ability of the pump to remove it from the system. A high pump down time will increase the process time and the overall cost of running it.

To handle this large vapour load, a vacuum pump is required that has a bell-shaped pumping speed curve and has a high pumping speed in the pressure range where the water vapour is generated. The vacuum pump that meets this need is the Everest Mechanical Vacuum Booster pump. From the pumping speed v/s pressure curve you see that the highest pumping speeds are from about 10 Torr down to about 0.01 Torr. On average, a Mechanical Vacuum Booster pump will increase the system pumping speed by about 10 times. These pumps are controlled by an advanced electronic inverter drive that is programmed in closed loop feedback to the electric motor which continuously monitors the current and varies the frequency to ensure optimum pump down speeds for highest throughput and low process time.

EVB 50| ESPH300 EVB 30| ESPH300 EVB 15| ESPH300 ESPH300



EVEREST ADVANTAGE HIGH VOLUMETRIC EFFICIENCY | LOW ENERGY CONSUMPTION | PACKAGE SUPPLY | PLUG AND PLAY CONCEPT